



HIGH SENSITIVITY LINE DETECTOR



General characteristics

Detector whole design, technology, style and manufacture are **all Italian**

- > Suitable for use in all industrial and civil premises
- > Extremely easy to install and program
- > Very inexpensive to assemble, wire up and maintain
- > The detector can be installed horizontally or vertically and can work at any angle
- The integrated diaphragm permits a wide range of adjustments
- > To be use only with CLI-PRO control and programming unit

CLI-PRO control and programming unit for linear beam detectors

- > Base configuration for 2 ILIA beam detectors. Expansion board up to 8 detectors (optional).
- Pre-alarm, alarm and fault outputs distinct for each single detector
- General pre-alarm, alarm, fault (delayed) outputs and maintenance request
- Double RS485 serial line for open lines or loop, even with one connected detector only
- > Double independent power input
- Operational access to the programming keyboard protected by password
- > Selectable language menu (ITALIAN / ENGLISH / GERMAN / POLISH)
- > Clock and Calendar
- > 128x64 pixel graphic display with full event description
- > Store events for each single detector, with real-time status analysis and recording range adjustable by menu
- Store event and time logs. Possibility to read logs from PC via USB
- Alarms reset by specific menu and / or control panel via dedicated reset input
- > Cabling facilitation
- > N° 20 cable inputs from the bottom side
- > Predisposition for internal mounting plate and DIN rail
- > Field installation at ground level
- > Protection rate IP65
- > RoHS, Reach and WEEE Compliance
- Full compatibility with ILIA line detectors in Tx-Rx version, produced since June 2015 and with short isolator base


Base can also be installed separately from the detector for pre-wiring

- > Plug-in base for detector connection
- Back up board to ensure continued working even after short circuit

Key special key for alignment, diaphragm adjustment and opening and closing of the base and of Control Unit

Product features

- The system is made up of the following components
 - > Receiver (Rx)
 - > Transmitter (Tx)
 - > Control and programming Unit (CLI)
 - > Opening/closure allen key
- ♦ Standard EN 54/12, 54/17
 and 54/18
- ♦ Protection degree IP65
- Thermoplastic PPE + PS case with High Impact resistant and with self extinguishing material - class V0
- Complete directional stability over time
- ♦ Operating distance 10 to 200 m
- Connections by serial line RS485, 4 wires
- High immunity thresholds to avoid the environmental disturb adjustable and selectable by CLI-PRO
- Automatic threshold compensation
- ♦ Test alarm function
- Maintenance request timing selectable for management in critical installation
- Automatic reset of detector after break in infrared beam
- Fault output relay that can be delayed up to 254 seconds
- Self-tester for RS485 communication
- ♦ Power supply 24V DC



Current absorption figures are total for ILIA (Tx and Rx) and CLI-PRO control and programming unit (all versions)

CLI-PRO and 1 detector connected Typical (mA) allarm or fault relay Power supply Stand By (mA) **24V** 100 150

CLI-PRO and 8 detectors connected				
Power supply	Stand By (mA)	Typical (mA) allarm or fault relay		
24V	300	350		

ILIA Tx/Rx MOD. ERHS0712

Operating temperature	-20°/+65° C	
Storage temperature	-20°/+70° C	
Electromagnetic disturbance	EMC test up to 30 Volt/m	
Power supply	24V DC ± 20%	
Cable type	minimum section of 0,5 mm² with 4 wires	
Maximum cable length	max 1200 m from Control Unit to line detectors (double in loop configuration)	
Operating distance	from 10 to 200 metres	
Maximum permitted cover	max 1600 sq metres for detector - according to National Standard	
Width cover	max 15 metres - according to National Standard	
Detector/connector protection rating	IP65	
Angle misalignment	± 1 degree max for Tx Unit and Rx Unit	
RAL Colour	9005 jet black, 1013 oyster white (on request)	

CONTROL AND PROGRAMMING UNIT MOD. CLI-PRO

	Operating temperature	-20°/+65° C
	Storage temperature	-20°/+70° C
	Power supply	24V DC ± 20%
Maximum cable length	Max 1000 m with 1 sq mm cable	
	to Control Panel	
	Cable section per output	0,5 ÷ 1,5 sq mm
	Connectable detectors	1 to 8
	Control Unit/Connector protection rating	IP65
匸	RAL Colour	9005 jet black

WEIGHT (in kilos)

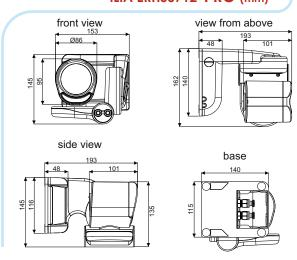
of the data and images contained in this booklet. Any misuse will result in legal action

Tx Unit	0,735
Rx Unit	0,775
CLI	2,400
Basic kit	3,910

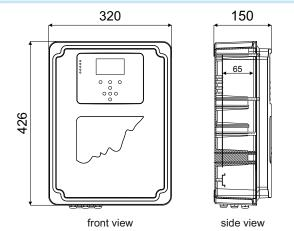
MATERIALS

PPE + PS <Noryl> Flame Class V0 self extinguishing

ILIA ERHS0712-PRO (mm)



CLI-PRO (mm)



CERTIFICATIONS







0786-CPR-20925 n° 01069



